

ACTIVITY BOOK SEPTEMBER

NAME

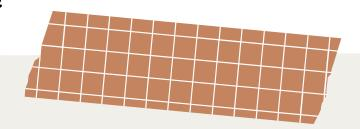
CLASS



CONTENTS

September 2021

Ad-Duha Institute



Page Activity

3-4 Bouncy Letters

5-13 Let's learn Arabic!

14-15 The Angels

Page 16 Names of Allah 6-10

17-18 Dua Learning time

Page 19 Wudhu Instructions

20-21 Giving Charity



BOUNCY LETTERS



So what do 'Bouncy Letters' do? That's right, when we stop on them, the sound bounces right back! Practise saying the sounds and draw a bouncy ball around the bouncy sounds...

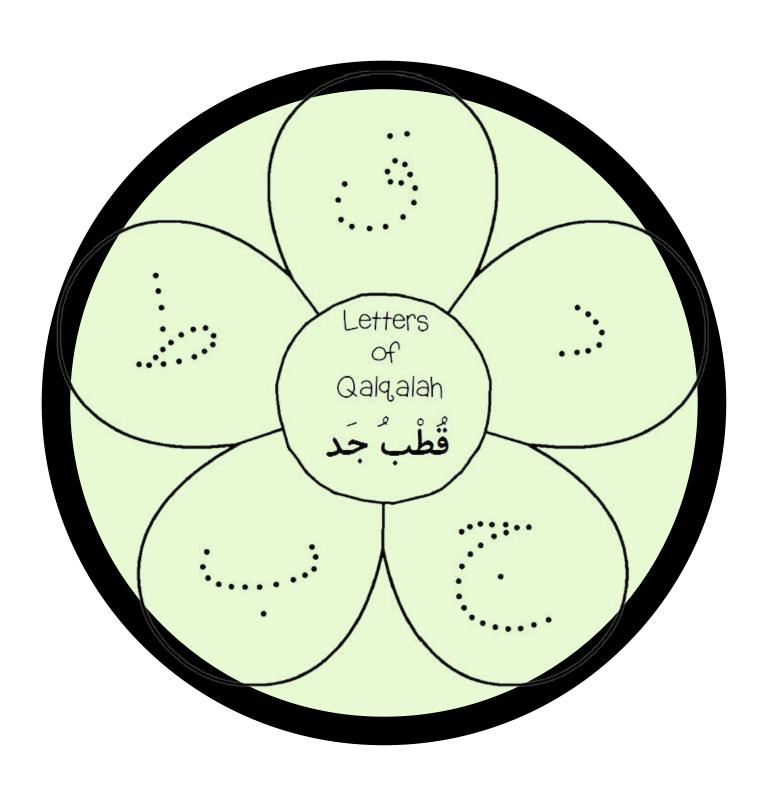
		31 31	اث 31 هُا	أث
ٱقْ		اً غ ا		آظ
اَوْ		اُمْ	وُا	اک
آي	٤	٥	ال	٥١




BOUNCY LETTERS




Trace over the letters below to complete the 'Qalqalah Bouncy Ball'



ARABIC ALPHABET SUN



Practice writing the Arabic alphabet and complete the drawing below





Let's Learn Arabic!





Rummaan



TRACE & WRITE JEEM



Letter







Let's Learn Arabic!





Zahra



TRACE & WRITE HAA



Letterj










Let's Learn Arabic!





Sayyaarah



TRACE & WRITE KHAA



Letter 5







Let's Learn Arabic!

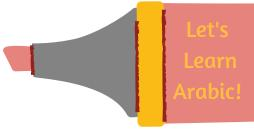




Shams



TRACE & WRITE KHAA



Letter 🕉









THE ANGELS

The Angels

Answer the questions below, you can ask a grownup for help

Name: Age: **WHICH ANGEL BRINGS MESSAGES DOWN TO THE WHO ARE THE 4 MAIN ANGELS?** PROPHETS? WHICH ANGEL IS IN CHARGE OF THE **FOOD AND THE WEATHER?** WHICH ANGEL IS THE WHICH ANGEL WILL BLOW THE **ANGEL OF DEATH?** TRUMPET ON THE DAY OF JUDGEMENT?



THE ANGELS



Draw a picture in each box to help you remember the

roles of the Angels

ROLES OF THE 4 MAIN ANGELS




NAMES OF ALLAH 6-10

Names of Allah 6-10

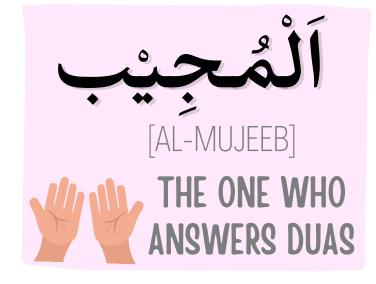
Cut out the flashcards and memorise











NAMES OF ALLAH 6-10







WUDHU INSTRUCTIONS

Wudhu Instruction

Write some instructions for a friend telling them how to do Wudhu. Write how many times the action is done in the box.


2 -	
	••••••••••••••••••••••••••••••
	••••••••••••••••••••••••••••••
	•••••••••••••••••••••••••••••••
	•••••••••••••••••••••••••••••••••••••••
	•••••••••••••••••••••••••••••••
	•••••••••••••••••••••••••••••••••••••••
	••••••••••••••••••••••••••••••
	•••••••••••••••••••••••••••••••
3	•••••••••••••••••••••••••••••••
	••••••••••••••••••••••••••••••
	•••••••••••••••••••••••••••••••••••••••
	•••••••••••••••••••••••••••••••••••••••
4 /	
	•••••••••••••••••••••••••••••••••••••••
	•••••
	••••••••••••••••••••••••




GIVING CHARITY...



GIVING CHARITY...



Directions: Finish the picture and then complete the sentence based on your drawing.





GIVING CHARITY...